

Aircore EC Motor IES180-10HP-3600RPM Datasheet



Ordering Information

Catalog Number	IES180-10-3600-460-A Note: See Control Connections
Catalog Number	IES180-10-3600-460-C Note: See Control Connections
Catalog Number	IES180-10-3600-460-(A/C)-H Note: See Mechanical Below

Motor Information

Rated Power	10 HP, 7.46 kW
Rated Torque	20 Nm, 14.6 ft-lb
Rated Speed	3600 rpm
Max Speed	4320 rpm
Min Speed	100 rpm
Weight (Motor and Drive)	114.9 lbs, 52.1 kg
Frame Diameter	17.9", 45.5 cm
Length (Motor and Drive)	8.6", 21.8 cm
System Efficiency	91%*
Duty Cycle	Continuous
Variable Speed	Yes, Integrated VFD
Service Factor	1.0
Motor Thermal Protection	Electronically-Protected L
Motor Type	TEFC
Enclosure Rating	IP54

Electrical

Supply Voltage	460 VAC ± 10%
Supply Phase	3 Phase
Supply Voltage Frequency	60 Hz ± 5%
Voltage Imbalance	± 3% Phase to Phase Voltage
Short Circuit Current Rating (SCCR)	Input - 5 kA, 500 V maximum
Rated Amps	12.0 A (460 VAC)
Motor Insulation Class	В

Infinitum 20230622

IES180-10HP-3600RPM Datasheet

Performance



Mechanical

CW/CCW
Aluminum
0.49 kg/m^2
Standard: Steel, 6206 sealed, Permanently Lubricated Optional: Hybrid Ceramic (-H in Catalog Number)
Standard: Steel, 6206 sealed, Permanently Lubricated Optional: Hybrid Ceramic (-H in Catalog Number)
Mobil Polyrex EM
No
Included - DE
Keyed
Horizontal or Vertical (Shaft Down)
C-Face (182TC) and Body Mount

Ambient Operating Conditions

Condition	Operation	Storage & Transportation
	0 to 1,000 m (3,300 ft.) above sea level	
Altitude	9% power derate per 1,000 m up to	NA
	4,000 m	
Air Temperature	-25 to 40 °C (-13 to 104 °F)	-40 to 85 °C (-40 to 185 °F)
Relative Humidity	95%, No condensation allowed	95%, No condensation allowed
Contamination Levels	No conductive dust allowed	No conductive dust allowed

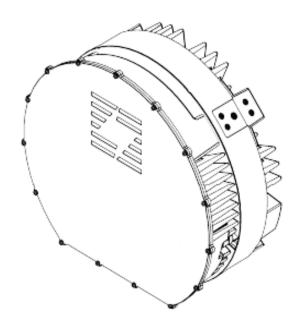
Infinitum 20230622 2

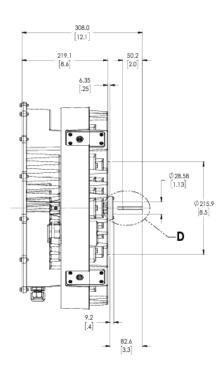
IES180-10HP-3600RPM Datasheet

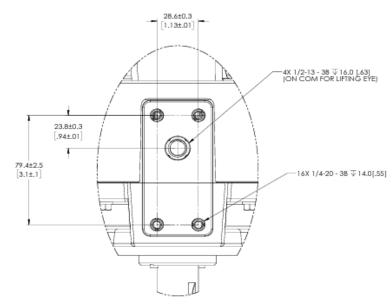
Mounting Information

Below are the basic measurements needed for installation tasks.

- · There are four mounting pad locations.
- Each pad is spaced 90° apart, containing 4 mounting holes and one lifting eye hole.
- $\boldsymbol{\cdot}$ This design accommodates many different installation arrangements.



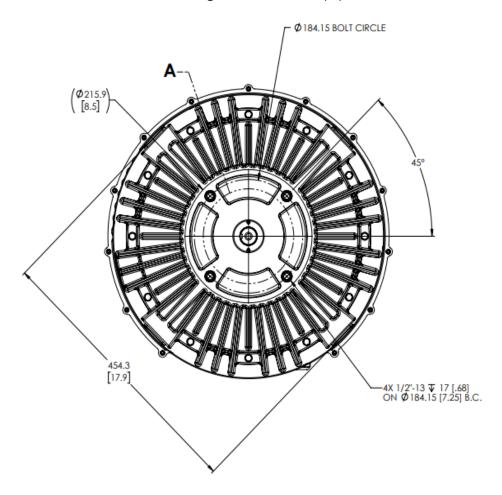




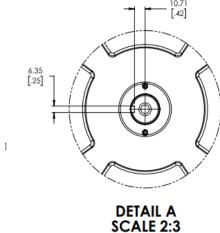
Infinitum 20230622 3

IES180-10HP-3600RPM **Datasheet**

- \cdot The DE face of the mounting block has threaded holes for four bolts (1/2"-13).
- · All bolt holes should be used for secure mounting of the motor to equipment.



 $\boldsymbol{\cdot}$ Shaft, keyway, and grounding brush dimensions:



IES180-10HP-3600RPM Datasheet

Control Connections

The IEs User Manual has graphics showing locations of the following Inputs and Outputs.

Note: The letter at the end of the Catalog Number indicates supported VFD Inputs and Outputs

- · A motors support all the I/Os listed below
- · C motors do not support Analog Outputs

Description	Quantity	Туре
Analog Input Software selectable for voltage or current input	1	1. Voltage Signal – 0 to 10 VDC, Rin = $20 \text{ k}\Omega$ 2. Current Signal – 0 to 20 mA, Rin = 500Ω 3. Resolution – 0.1% 4. Accuracy - $\pm 5\%$
Analog Output (See Above) Software selectable for voltage or current output	1	1. Voltage – 0 to 10 VDC with 10 mA maximum 2. Current – 0 to 20 mA with load < 500 Ω
Auxiliary Voltage	1	1. 24 VDC User Supply with ±5% with 250 mA maximum
Digital Input	4	1. 24 VDC with internal or external supply 2. Input impedance – $1 \text{ k}\Omega$
Digital Output	2	 Open drain output Maximum Switching Voltage 40 VDC Maximum Switching Current 350 mA
Relay Output	1	 Normally Open (NO), Normally Closed (NC) contact arrangements Maximum Switching Voltage of 125 VAC/30 VDC Maximum Switching Current of: NO – 10 A (VAC)/5 A (VDC) NC – 3 A (VAC)/3 A (VDC)
EIA-485 Interface for Modbus RTU	1	 Shielded twisted pair cable with impedance of 120 Ω Transfer rate of 19200 baud Half duplex Modbus communication protocol

Regulatory

UL 1004-7	Standard for Electronically Protected Motors
UL 1004-1	Rotating Electrical Machines – General Requirements
CSA C22.2 No.77	Motors with Inherent Overheating Protection
UL 61800-5-1	Standard for Adjustable Speed Electrical Power Drive Systems, Part 5-1: Safety Requirements & Electrical, Thermal and Energy



🗣 106 Old Settlers Blvd	info@goinfinitum.com
Suite D106	goinfinitum.com
Round Rock, TX 78664	support.goinfinitum.com

We reserve the right to make technical changes or modify the contents of this document without prior notice. Copyright@ 2022 Infinitum Electric, Inc. All rights reserved.

Infinitum 20230622 5